

# Journal of Applied Science and Education, 2022,

Vol. 02, Iss. 01, S. No. 003, pp. 1-11 ISSN (Online): 2583-1372

# Handling Uncertainty, Noise and Fake News Problem in Big Data

# Yuvraj Singh<sup>1</sup>, Pawan Singh<sup>2</sup>

<sup>1,2</sup>Amity School of Engineering & Technology, Amity University Uttar Pradesh, Lucknow Campus, India <sup>1</sup>yuraj.1306.singh@gmail.com, <sup>2</sup>pawansingh51279@gmail.com

How to cite this paper: Y. Singh, "Handling Uncertainty, Noise and Fake News Problem in Big Data", Journal of Applied Science and Education (JASE), Vol. 2, Iss. 1, S. No. 003, pp 1-11, 2022.

https://doi.org/10.54060/JASE/002.01.003

Received: 10/12/2021 Accepted: 15/01/2021 Published: 05/03/2022

Copyright © 2021 The Author(s).

This work is licensed under the Creative Commons Attribution International License (CC BY 4.0).

http://creativecommons.org/licenses/by/4.0





#### Abstract

A tremendous store of terabytes of information is produced every day from present-day data frameworks and computerized innovations. Examination of this monstrous information requires plenty of endeavors at different levels to separate information for dynamic. In a computerized world, information is created from different sources and the quick progress from advanced advances has prompted the development of Big Data. It furnishes a transformative leap forward in many fields with an assortment of enormous datasets. As a rule, it alludes to the assortment of enormous and complex datasets which are hard to handle utilizing conventional data set administration apparatuses or information handling applications. The majority of the introduced approaches in information mining are not normally ready to deal with the enormous datasets effectively. The critical issue in the examination of Big Data is the absence of coordination between information base frameworks just as with investigation instruments like information mining and factual examination. These difficulties by and large emerge when we wish to perform information disclosure and portrayal for its viable applications. A crucial issue is how to quantitatively portray the fundamental qualities of Big Data. There is a requirement for epistemological ramifications in portraying information upheaval. Also, the review on the intricacy hypothesis of Big Data will assist with understanding fundamental attributes and arrangement of complicated examples in Big Data, improve its portrayal, improve information reflection, and guide the plan of registering models and calculations on Big Data.

# **Keywords**

Big Data , Big Data Analytics , Uncertainty in Big Data , Eliminating Noise in Big Data , Recognizing Fake News , Fake news Problem.

#### 1. Introduction

ISSN (Online): 2583-1372

In the new years, Big Data have gotten a lot of consideration by both the scholastic and the modern world, with the point of completely utilizing the force of the data they stow away. The expression "Enormous" ranges more than a few measure-

ments, that are normally recognized as "Versus". The three conventional Vs of Big Data are Volume, Variety and Velocity, albeit a few Vs have been added to this triangle.

Big Data Analytics has acquired wide consideration from both scholarly community and industry as the interest for understanding patterns in huge datasets increments. Late improvements in sensor organizations, digital actual frameworks, and the pervasiveness of the Internet of Things (IoT) have expanded the assortment of information (counting medical services, web-based media, shrewd urban communities, horticulture, money, schooling, and that's only the tip of the iceberg) to a tremendous scope [1].

With progressions in advancements and arising patterns the crude information that is accessible is bountiful. With the advancing large information strategies, the amount just as the assortment of information has expanded. As information is accumulated from different sources and got in assortment of configurations the information must be prepared to help as a contribution for AI calculations. The crude information has numerous irregularities and undesirable data which can be known as noise. Noise information can corrupt the exactness of the AI calculation. Noise can't be stayed away from and actuates blunders; this influences the productivity of the calculation. Progressively applications like in the field of medication, satellite correspondence, and securities exchange for instance the precision of the calculation assumes an exceptionally essential part [2].

Progressed information investigation strategies can be utilized to change big data into savvy information for the motivations behind getting basic data in regard to enormous datasets. Accordingly, shrewd information gives noteworthy data and further develops dynamic capacities for associations and organizations. For instance, in the field of medical services, investigation performed upon enormous datasets (given by applications like Electronic Health Records and Clinical Decision Systems) may empower medical services experts to convey successful and reasonable answers for patients by inspecting patterns in the general history of the patient, in contrast with depending on proof gave stringently restricted or current information. Big data analytics is hard to perform utilizing customary information investigation as they can lose adequacy because of the five V's qualities of enormous information: high volume, low veracity, high speed, high assortment, and high worth. This paper presents an overview of big data, the challenges in big data analytics, impact of Uncertainty in big data, filtering of noise from big data, fake news problem and how to tackle this problem [3].

The rest of the paper is coordinated as follows. "Big Data" segment presents background information on big data. "big data analytics" segment explains about big data analytics. "Challenges in big data analytics" area considers difficulties connected with big data analytics. "Uncertainty" area considers difficulties and answer for uncertainty in big data. "Noise" segment alludes to treatment of noisy data. "Fake news" segment clarifies regarding fake news issue and its taking care of procedures. Lastly, "Conclusions" segment sums up this paper and presents future bearings of exploration.

#### 2. Big Data

ISSN (Online): 2583-1372

In May 2011, major information was reported as the following wilderness for usefulness, development, and contest. In 2018, the quantity of Internet clients became 7.5% from 2016 to over 3.7 billion individuals. In 2010, more than 1 zettabyte (ZB) of information was created worldwide and rose to 7 ZB by 2014. In 2001, the arising attributes of large information were characterized with three V's (Volume, Velocity, and Variety). Additionally, IDC characterized large information utilizing four V's (Volume, Variety, Velocity, and Value) in 2011. In 2012, Veracity was presented as a fifth attribute of large information. While numerous other V's exist, we center around the five most normal attributes of large information [4].





Figure 1. 5 V's of Big Data

Volume alludes to the monstrous measure of information produced each second and applies to the size and size of a dataset. It is unreasonable to characterize a general limit for enormous information volume (i.e., what comprises a 'major dataset') in light of the fact that the time and sort of information can impact its definition [5].

Variety alludes to the various types of information in a dataset including organized information, semi-organized information, and unstructured information. Organized information (e.g., put away in a social data set) is for the most part efficient and handily arranged, however unstructured information (e.g., text and sight and sound substance) is arbitrary and hard to break down. Semi-organized information (e.g., NoSQL data sets) contains labels to isolate information components, yet implementing this construction is passed on to the data set client. Vulnerability can show while changing over between various information types.

Velocity includes the speed (addressed as far as cluster, close continuous, ongoing, and streaming) of information handling, accentuating that the speed with which the information is prepared should meet the speed with which the information is delivered. For instance, Internet of Things (IoT) gadgets ceaselessly produce a lot of sensor information. On the off chance that the gadget screens clinical data, any postponements in handling the information and sending the outcomes to clinicians might bring about persistent injury or passing (e.g., a pacemaker that reports crises to a specialist or office).

Veracity addresses the nature of the information (e.g., dubious, or uncertain information). For instance, IBM gauges that helpless information quality costs the US economy \$3.1 trillion every year. Since information can be conflicting, boisterous, vague, or inadequate, information veracity is arranged as great, terrible, and indistinct. Because of the undeniably different sources and assortment of information, exactness and trust become harder to set up in big data analytics [7].

Value addresses the unique situation and convenience of information for dynamic, though the earlier V's attention more on addressing difficulties in enormous information. For instance, Facebook, Google, and Amazon have utilized the worth of enormous information by means of examination in their items. Amazon dissects enormous datasets of clients and their buys to give item suggestions, consequently expanding deals and client interest. Google gathers area information from Android clients to further develop area administrations in Google Maps.

#### 3. Big Data Analytics

ISSN (Online): 2583-1372

Big Data analytics portray the most common way of investigating enormous datasets to find designs, obscure connections, market patterns, client inclinations, and other significant data that beforehand couldn't be broke down with conventional instruments. With the formalization of the large information's five V qualities, investigation methods should have been reconsidered to conquer their impediments on handling as far as existence [8].

Openings for using large information are filling in the advanced universe of computerized information. The worldwide yearly development pace of large information advances and administrations is anticipated to increment about 36% somewhere in the range of 2014 and 2019, with the worldwide pay for big data and business investigation expected to increment over 60%.

A few progressed information investigation methods (i.e., ML, information mining, NLP, and CI) and potential techniques like parallelization, partition and-vanquish, gradual picking up, testing, granular figuring, highlight choice, and occasion determination can change enormous issues over to little issues and can be utilized to settle on better choices, lessen costs, and empower more effective preparing.

# 4. Challenges in Big Data Analytics

Late years large information has been aggregated in a few spaces like medical services, policy management, retail, natural chemistry, and other interdisciplinary scientific explores. Online applications experience large information often, like social processing, web text and records, and web search ordering [9,10].

# 4.1. Data Storage and Analysis

Lately the size of information has developed dramatically by different means like cell phones, elevated tactile innovations, remote detecting, radio recurrence identification per users and so forth.

This information is put away on spending a lot of cost while they overlooked or erased finally because there is no sufficient room to store them. Accordingly, the first challenge for large information investigation is capacity mediums and higher info/yield speed. In such cases, the information openness should be on the first concern for the information disclosure and portrayal.

#### 4.2. Knowledge Discovery and Computational Complexities

Information revelation and portrayal is a great issue in big data. It incorporates various sub fields like verification, documenting, the board, conservation, data recovery, and portrayal. There are a few instruments for information disclosure and portrayal like fluffy set, unpleasant set, delicate set, close to set, formal idea examination, head part investigation and so on to give some examples. Furthermore, many hybridized methods are likewise evolved to deal with genuine issues.

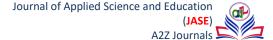
Examination of enormous dataset requires more computational intricacies. The significant issue is to deal with irregularities and vulnerability present in the datasets. By and large, methodical demonstrating of the computational intricacy is utilized. It very well might be difficult to build up a thorough numerical framework that is extensively pertinent to Big Data. Be that as it may, a space specific information examination should be possible effectively by understanding the specific intricacies.

# 4.3. Scalability and Visualization of Data

The main test for Big Data examination procedures is its adaptability and security. Somewhat recently specialists have paid considerations to speed up information investigation and its accelerate processors kept by Moore's Law. For the previous, it is important to foster testing, on-line, and multiresolution examination methods.

#### 4.4. Information Security

In Big Data investigation enormous measure of information are related, broke down, and dug for significant examples. All associations have various arrangements to safe gatekeeper their touchy data. Safeguarding delicate data is a significant issue in enormous information examination. There is an enormous security hazard related with large information. In this way, data security is turning into a Big Data examination issue.



# 5. Uncertainty

ISSN (Online): 2583-1372

By and large, "vulnerability is a circumstance which includes obscure or blemished data". Vulnerability exists in each period of Big Data taking in and comes from a wide range of sources, like information assortment (e.g., change in ecological conditions and issues identified with inspecting), idea difference (e.g., the points of examination don't present correspondingly) and multimodality (e.g., the intricacy and noise presented with patient wellbeing records from numerous sensors incorporate mathematical, printed, and picture information).

Different types of vulnerability exist in Big Data and Big Data investigation that may contrarily affect the adequacy and exactness of the outcomes. For instance, if preparing information is one-sided in any capacity, inadequate, or acquired through mistaken examining, the learning calculation utilizing adulterated preparing information will probably yield incorrect outcomes. Hence, it is basic to expand Big Data insightful strategies to deal with vulnerability. As of late, meta-investigation concentrates on that coordinate vulnerability and gaining from information have seen a sharp increment.

#### 5.1. How to Handle Uncertainty in Big Data

It's anything but a simple assignment to assess vulnerability in Big Data, particularly when the information might have been gathered in a way that makes predisposition. To battle the many sorts of vulnerability that exist, numerous hypotheses and procedures have been created to show its different structures.

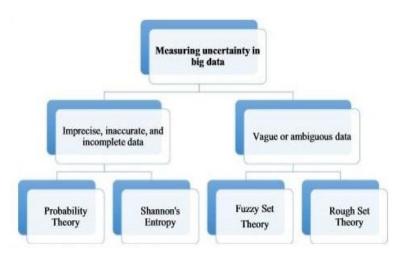


Figure 2. Measuring Uncertainty in big data

Bayesian Theory expects an abstract understanding of the likelihood dependent on previous occasion/earlier information. In this understanding the likelihood is characterized as a declaration of an objective specialist's levels of conviction about unsure suggestions.

Conviction Function Theory is a system for amassing blemished information through a data combination measure when under vulnerability.

Probability Theory joins haphazardness and by and large arrangements with the factual attributes of the information .

Classification entropy estimates equivocalness between classes to give a file of certainty while arranging. Entropy changes on a scale from zero to one, where esteems more like zero demonstrate more complete characterization in a solitary class, while values more like one show enrollment among a few unique classes.

Fuzziness is utilized to quantify vulnerability in classes, quite in human language (e.g., great and terrible). Fluffy ra-

tionale then, at that point, handles the vulnerability related with human discernment by making a rough thinking system. The procedure was planned to mirror human thinking to deal with vulnerability in reality more readily.

Shannon's entropy evaluates the measure of data in a variable to decide the measure of missing data on normal in an irregular source

#### 6. Noise

Noise in preparing set can prompt helpless exactness of the classifier. Because of this the outcomes might be misdirecting in doling out the class mark. Because of this the quantity of preparing tests increment which prompts intricacy in investigation of the information.

The primary impacts of noise data are that it decreases the arrangement exactness, expands the grouping model structure time, builds the size of the classifier and interpretability of the classifier.

Thinking about the above situation there are 3 kinds of major actual wellsprings of noise:

Insufficiency of the portrayal for credits or the class (or both); corruption of characteristic qualities in the preparation models; erroneous order of preparing models

Noise information can be characterized as adulterated information and will happen because of 2 kinds of mistakes: verifiable mistakes and irregular blunders.

With numerous perceptions done on the information the wellsprings of clamor in can be recognized into 2 kinds Trait clamor and Class noise

The two sorts of clamor considered are class and trait noise, have been displayed utilizing four distinctive clamor plans which are classified into two as:

- Class Noise: Uniform class noise and Pairwise class clamor.
- Trait Noise: Uniform ascribes noise and Gaussian credits clamor.

Consequently, the information gathered from genuine issues will in general be defective and frequently experience the ill effects of information that is defiled which might influence and frustrate the model exhibition as far as the precision, model structure time, size of the classifier and interpretability of the classifier. In the event that the dataset used to prepare the model is influenced and adulterated because of clamor, both the learning stage and the model got will be contrarily influenced.

#### 6.1. How to Eliminate Class Noise

ISSN (Online): 2583-1372

Numerous methodologies were proposed to kill noise. Techniques were additionally proposed to distinguish and appraise clamor.

End strategies endeavors to wipe out the examples with high noise probabilities and take out from the preparation set. Numerous systems utilized outfit classifier for dealing with noise.

Ferhat Ozgur Catak clarified about reasonable various outfit classifier preparing models to group enormous scope datasets. In Big Data conventional characterization calculations can't increase to the size of the information. So an information dividing procedure is taken on for preparing high dimensional information. In this the noise separating approach the one-class SVM calculation is applied to deal with and eliminate clamor examples. The future improvements that can be made as recommended in the work as to concentrate on various clamor eliminating techniques to clean sub informational index and versatile noise eliminating proportion to make the strategy as independent.

Techniques were proposed to distinguish and kill class noise as introduced a worldwide design for Class clamor discovery and end in enormous datasets. The engineering at first parcels the information into subsets. It then, at that point, removes affiliation rules from each set later applying classifiers. At last the every one of the outcomes are joined to acquire an official conclusion. An outfit of classifier were utilized in which is an oversimplified clamor dealing with techniques for characterization datasets that utilization troupes of classifiers for noise recognizable proof is proposed.

The classifiers suggested and utilized are SVM, k-nn, CART, C4.5, Random Forest, Naïve Bayes, Multi-layer Perceptron.

Examinations were performed utilizing different mixes of classifiers and proposed that the model can be reached out for the examination methodologies for multi class datasets.

Class clamor recognition strategies can be arranged into diagram based model or grouping based model. To lessen the impact of noise, sifting procedures can be utilized. Jose A. Saez referenced that to lessen the impact of noise on the classifier two methodologies were continued in the work.

# Calculation level methodology

#### Information level methodology

Another clamor separating strategy was proposed "Iterative Noise Filter dependent on the Fusion of Classifiers (INFFC)" in view of different noises end sifting strategies. Procedures were likewise proposed in imbalanced grouping by re-testing strategies with sifting. José A. Sáez et al centers around minority class, which is generally fascinating according to the application perspective, however, will in general be misclassified by standard classifiers. This work centers around concentrating because of clamor and marginal models in speculation of The Synthetic Minority Over-Testing Technique (SMOTE).

Bootkrajang, J., Kabán expressed the issue of multi-class order within the sight of marking mistakes was contemplated. The creators proposed a generative multi-class classifier to learn with naming mistakes, which broadens the multi-class quadratic typical discriminant examination by a model of the mislabeling system. They showed the advantages of this methodology as far as boundary recuperation just as further developed arrangement execution.

#### 7. Fake News

Fake news has turned into a significant subject of examination in an assortment of disciplines including semantics and software engineering. In this, we would clarify how the issue is drawn closer according to the point of view of normal language handling, fully intent on building a framework to consequently identify falsehood in news. The principal challenge in this line of exploration is gathering quality information, i.e., examples of Fake and genuine news stories on a decent circulation of points.

Fake news is an issue. It is a Big Data issue. Facebook was probably the greatest substitute for the spreading of Fake news straightforwardly after the US races. Web-based media locales like Facebook and Twitter were inarguably a portion of the fundamental channels for the dissemination of this data, and Facebook's publicizing stage makes it simple for Fake word makers to get out their deception at first (numerous with the purpose of procuring income from showing promotions on the Fake news story).

Thus, Facebook turned into the primary organization to attempt to execute an answer: another choice to signal a news source thing as a bogus report. At the point when enough clients label a story as Fake, it will show up less in individuals' news sources and convey an admonition perusing, "Many individuals on Facebook have announced that this story contains bogus data."

The issue with this sort of client produced detailing is that individuals can game the framework. Indeed, even before the Fake news banner was added, Facebook objected to many real pages being closed down when such a large number of clients detailed them for being harmful or different reasons.

The principal issue between Big Data and Fake news is that at present there are no limiting guidelines, however just self-guideline recommendations and Big Data have no purview. On one hand, Big Data have permitted the biggest internet-based inquiry and informal organization stages to overwhelm web-based promoting, then again, they are turning out to be progressively significant in the data scene, considering that news consistently goes through the web search tools and informal organizations.

Also, internet promoting is just about a select wellspring of financing for these stages, and this influences the amount and nature of these data substance, and it expects further significance as far as protecting the pluralistic rule and the security.

# 7.1. How to Recognize Fake News

To thwart the spread of Fake news, Facebook attracted up certain rules to remember them and avoid them:

- Headlines are the component that draws in the most and this is the reason Fake news influence shocking and overstated features, frequently written in capital letters or with such many interjection marks.
- A URL basically the same as another current site ("Il fatto Quotidaino" in Italy is a symbolic model) is frequently an obvious sign that we are managing Fake information
- Images and recordings are additionally used to catch the pursuer's consideration, however frequently they are modified to coordinate with bogus news, or they can be legitimate yet inappropriately. With TinEye it is feasible to look by pictures and confirm their starting point
- Often the sites that spread Fake news are loaded with grammatical mistakes and bizarre text organizing
- It is critical to confirm that the source that delivered the news is solid to make certain of its honesty
- The dates of distribution of the news are frequently helpful to make it understood in case we are confronted with a Fake news. In some cases, old news is proposed determined to get new likes via online media, while the dates displayed in the article aren't right.
- If we discover reference to specialists without their names or on the other hand in case there is no proof to help what the news claims, we are likely confronted with a bogus report. Besides, if a news is valid, it will clearly be accounted for by various sources, yet in the event that no other person reports it, there will likely be an explanation
- Some news appears to be valid, however there are sarcastic destinations that gather Fake news to engage. Hence, it is a great idea to reflect prior to sharing news in case you don't know of its honesty.

# 7.2. Approaches to the Fake News Problem

The underlying drivers, the spread and the results of Fake news are generally mind-boggling issues. One can adopt different strategies and, without a doubt, people, analysts, and associations have attempted efforts to resolve the issue.

#### **7.2.1.** Teaching the General Population

Instruction efforts can be improved, beginning at the school level, with media proficiency, and overall training towards enabling a mindful citizenship, brought up in common and majority rule esteems, who is additionally ready to comprehend the contending tensions of entrepreneur social orders, including the influence of campaign gatherings, ideological groups, and the straightforward financial gain of making on the web content that produces publicizing income for the designer (and obviously for the facilitating webpage).

More centered types of schooling concentrate around news and wellsprings of information specifically, for example, an infographic arranged by the International Federation of Library Associations and Institutions, which urges pursuers to analyze the source, read past a feature, or guarantee that the substance isn't intended to be silly or humorous.

#### 7.2.2. Breaking Down and Reducing the Spread

Fake news spread quick.

It spreads quicker and infiltrates informal organizations to a bigger degree than believable news (Mustafaraj and Metaxas, 2017; Vosoughi et al., 2018).

This might be because of its oddity, its ability to create shock (which produces consideration), or its job in confirming the prior predispositions of the peruser. The oddity and shock might clarify why Facebook's effort of flagging exposed Fake stories backfired (Constine, 2018). Clients really shared flagged stories more.

Despite prevalent thinking that bots assume a pivotal part in spreading deception, Vosoughi et al. (2018) found that bits of gossip spread with a similar speed, profundity, and reach, regardless of whether they started or were retweeted by either bots or people. In this manner, while distinguishing bots might be helpful, people are yet a significant wellspring of falsehood spread.

#### 7.2.3. Manual Checking

Manual checking of bogus articulations, bits of gossip and Fake news stories online assumes an indispensable part in containing the spread. Two wide classes of efforts can be identified: utilizing truth actually looking at sites and performing manual minding specific online media locales.

Reality actually looking at sites (e.g., Snopes, Politifact, Emergent) give verification of cases that they find, or that clients submit. They enjoy the benefit of utilizing qualified writers and different experts, who can explore and check cases and reports. They do have a few disadvantages, nonetheless. The first one is, likewise with training, the interaction makes the obligation rest with the person.

The Credibility Coalition is fostering a structure for validity markers, flags that assist human and robotized frameworks with deciding if content is sound (Zhang et al., 2018).

The markers might be inside the text (misleading content feature, connection among feature and text, coherent paradoxes, passionate tone), or in the distributer's metadata (presence of promotions, pointers of wellsprings of income, kind of outbound connections).

#### 7.2.4. Programmed Checking

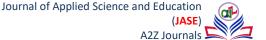
There are clear benefits to performing verification consequently: It should be possible at scale, and it saves mediators from figuring out, best case scenario, horrendous substance. This type of programmed checking is about the substance and cases in the actual story, not with regards to metadata like source or pace of spread.

Computational truth actually taking a look at endeavors to find unverified claims in a story or talk, and really take a look at them against solid sources. Ciampaglia et al. (2015) find verifiable data by changing Wikipedia into an organization of information diagrams.

Unverified proclamations can be checked against this organization. An assertion known to be valid in Wikipedia will be available as an edge of the information diagram or will have its subject and article connected by means of a short way in the chart. Apparently, false articulations ought not be found as associated in the diagram.

#### 7.3. Fighting Fake News with Big Data and Al

To tackle these issues, new devices are being fostered that depend less on human-created input, which can be influenced by assessment or an absence of realities.



Google distributed a paper in 2015 with regards to another technique for scoring pages dependent on the precision of the realities introduced. The calculation relegates archives a trust score, which would then apparently be utilized as a component of Google's general scoring to decide search rank. The innovation is significant, on the grounds that it is endeavoring to comprehend a page's setting without the utilization of outsider signs, like joins.

CrossCheck is only one drive of the association First Draft News, which is attempting to give assets and rules "on the most proficient method to discover, check and distribute content sourced from the social web." The gathering reports that CrossCheck will utilize an assortment of instruments including:

- **CrowdTangle** a device used to work with early revelation and checking of social substance that is applicable to the French political race
- Spike, an instrument for spotting and foreseeing breakout stories and viral occasions
- Google Trends which watch look
- **Hearken's Engagement Management System** which assembles questions presented by people in general and gives reactions
- Meedan's Check, a community-oriented confirmation stage
- **Le Monde's Le Décodex**, a data set of in excess of 600 news locales that have been distinguished and labeled as "parody," "genuine," "counterfeit," and so forth

The EU is additionally putting resources into innovation called Pheme, which desires to comprehend and computerize the topic of veracity with regards to on the web and client created content more likely.

#### 7.4. A Call to Arms

Our efforts at gathering information to fabricate a vigorous fake news classifier have shown us an important example: Reliably named fake news stories are in reality rare. Albeit many fake news distributers exist, we have no confirmation that each story on those locales establishes falsehood. In this way, we need occurrences of exclusively marked stories, named by people with some ability on the subject of the narratives, or possibly with some broad preparing in newscasting.

Our call to arms energizes specialists in this field to share datasets, and to run after a norm for naming and arranging the information. This isn't concerning who gets a paper distributed first; it is tied in with resolving a significant issue, and finding arrangements by cooperating.

We join this ensemble and might want to approach datasets to concentrate on spread, yet in addition the fake news stories themselves. Our efforts at gathering information to fabricate a vigorous fake news classifier have shown us an important example: Reliably named fake news stories are in reality rare. Albeit many fake news distributers exist, we have no confirmation that each story on those locales establishes falsehood. In this way, we need occurrences of exclusively marked stories, named by people with some ability on the subject of the narratives, or possibly with some broad preparing in newscasting. Our call to arms energizes specialists in this field to share datasets, and to run after a norm for naming and arranging the information. This isn't concerning who gets a paper distributed first; it is tied in with resolving a significant issue, and finding arrangements by cooperating. We join this ensemble and might want to approach datasets to concentrate on spread, yet in addition the fake news stories themselves.

#### 8. Conclusions

As of late information are produced at an emotional speed. Investigating this information is trying for an overall man. We have talked about what vulnerability can mean for Big Data, both as far as analytics and the dataset itself. Our point was to talk about the best in class as for Big Data analytics strategies, what vulnerability can contrarily mean for such procedures,



and analyze the open issues that remain. We have examined about different commotions that obstruct the exhibition of Al order calculation. It zeroed in on different kinds of commotions, the wellsprings of clamor and their impact on the classifier. We have additionally talked about the different ways to deal with the issue of fake news and deception, some of them identifying with how to teach the general population or to how to stop the spread of such malicious news. We center around handling the issue as a text classification issue, i.e., endeavoring to naturally recognize if a specific news story is fake. By 'fake' we mean an article that contains unverified or false cases, or endeavors to spread data that isn't exact. More work in such manner is positively required, and we urge the local area to sort out and contribute their own datasets, so we can resolve this issue in a community-oriented style. Our future work includes utilizing this dataset and some other that we can find to construct powerful classifiers. We are exploring different avenues regarding both 'exemplary' highlight based methodologies and profound learning techniques. We believe that in later specialists will focus closer on these procedures to tackle issues of Big Data adequately and efficiently.

# **Acknowledgements**

I have taken a lot of efforts in completion of this project report. It would have been impossible without the kind and generous support of some individuals and organizations. First, I would like to thank the organization, Amity University, Lucknow, Uttar Pradesh, for providing such a platform to complete this project. I would then like to express my sincere gratitude towards my NTCC Faculty Guide, Dr. Pawan Singh, for providing all the necessary information and constantly guiding me till the commencement of my report. I would also like to thank my colleague for helping me and people who have willingly helped me out with their abilities.

#### References

- [1] A. E. A. Ibrahim, A. A. Elamer, and A. N. Ezat, "The convergence of big data and accounting: innovative research opportunities," Technol. Forecast. Soc. Change, vol. 173, no. 121171, p. 121171, 2021.
- [2] R. Iqbal, F. Doctor, B. More, S. Mahmud, and U. Yousuf, "Big data analytics: Computational intelligence techniques and application areas," Technol. Forecast. Soc. Change, vol. 153, no. 119253, p. 119253, 2020.
- [3] M. García Lozano et al., "Veracity assessment of online data," Decis. Support Syst., vol. 129, no. 113132, p. 113132, 2020.
- [4] S. Sniazhko, "Uncertainty in decision-making: A review of the international business literature," Cogent bus. manag., vol. 6, no. 1, p. 1650692, 2019.
- [5] A. A. Hussein, "Fifty-six big data V's characteristics and proposed strategies to overcome security and privacy challenges (BD2)," J. Inf. Secur., vol. 11, no. 04, pp. 304–328, 2020.
- [6] Marr B. Forbes, "How much data do we create every day?", 2018. [Online]. Available: https://www.forbes.com/sites/bernardmarr/2018/05/21/how-much-data-do-we-create-every-day-the-mind-blowing-stats-everyone-should-read/#4146a89b60ba\_[Accessed: 18- Sep- 2021]
- [7] R. H. Hariri, E. M. Fredericks, and K. M. Bowers, "Uncertainty in big data analytics: survey, opportunities, and challenges," J. Big Data, vol. 6, no. 1, 2019.
- [8] Jain A, "The 5 Vs of big data". IBM Watson Health Perspectives,2017. [Online]. Available: https://www.ibm.com/blogs/watson-health/the-5-vs-of-big-data/. [Accessed 19- Sep- 2021]
- [9] A. K. Pandey and S. Singh, "Derivatives: A Comprehensive Study of Rate of Change," Journal of Applied Science and Education (JASE),1(1), 005, pp1-4, 2021.
- [10] A. K. Pandey and T. Srivastava, "Mathematical Modelling: Grow-ing Role and Applications," Journal of Applied Science and Education (JASE), 1(1), 004, pp1-11, 2021.